


Count Me In!

Exploring the historical foundations and importance of the US Census





Inquiry lessons for 5th, 8th, 11th, and 12th grade teachers

8th Grade Inquiry: Louisiana Purchase













Serving Students - Supporting Communities - Leading Educators





Let us know who you are!

It is very important that we learn how the Census 2020 curriculum modules improve the accuracy of the upcoming census. When you download a curriculum module, please click on the link below so that we can compile information about which modules were used and in which part of the state. In the spring, we will be sending out a short survey that asks for your opinion of the curriculum modules and the estimated level of implementation of the modules. All information will be kept confidential by the project evaluator. http://bit.ly/2020CountMeIn



Acknowledgements

The Count Me In! Census 2020 Curriculum Project is the product of a collaborative partnership between the Government Operations Agency, the Los Angeles County Office of Education, and the Sacramento County Office of Education.

Without the following individuals' expertise and guidance, this document would not have been possible. Thank you for your hard work and dedication to the Count Me In! Census 2020 Project

Project Facilitation and Oversight

Sacramento County Office of Education:

Frank Pisi, Director, History-Social Science

Los Angeles County Office of Education:

Michelle Herczog, Ed.D., Coordinator III, History-Social Science

Government Operations Agency:

Mignonne Pollard, Ed.D., Schools and Education Outreach Sector Manager

Grade Level Module Oversight

Charles Gilmore, Curriculum Specialist, Sacramento County Office of Education Rob Vicario, Coordinator, Irvine Unified School District

Grade Level Module Authors

5th Grade: Chrissy Maher Allison Hawke Gregg Law 8th Grade: Linda Celey-Bultin Ben Crago-Schneider Ashley Silas Kristina Roys Rebecca Hawkins Jennifer Law

11th Grade: Adam Wemmer Diana Shar Elva Madrigal Dana Brooks Christine Sardo 12th Grade: Antonia Piscitelli-Carrasco Ricardo Reyes Kimberly Young Lucas Plotnik Miguel Canales



Census 2020
Would you buy land from a short French guy?

Title of Lesson	Louisiana Purchase	Grade Level	8th	Duration	3 Days
HSS Standards	 8.5 Students analyze US foreign policy in the early Republic. 8.8 Students analyze the divergent paths of the American people in the West from 1800 to the mid-1800s and the challenges they faced. 				
ELA Standards	 W.8.1 Write arguments to support claims in an analysis of substantive topics or texts, using valid reasoning and relevant and sufficient evidence. SL.8.1 Engage effectively in a range of collaborative discussions (one-on-one, in groups, and teacher-led) with diverse partners on grade 8 topics, texts, and issues, building on others' ideas and expressing their own clearly. 				
ELD Standards	 I.A.1 Exchanging information and ideas with others through oral collaborative discussions on a range of social and academic topics. I.A.3 Offering and justifying opinions, negotiating with and persuading others in communicative exchanges. I.C.10 Writing literary and informational texts to present, describe, and explain ideas and information, using appropriate technology. I.C.11 Justifying own arguments and evaluating others' arguments in writing. 				

	Lesson Sequence Overview				
Supporting Question	How did the US double in size in 1803? Why did Jefferson want to buy land in the West? Do you think Thomas Jefferson made the right decision in purchasing the Louisiana Territory? Why was he conflicted?	What is population density? How is		efferson made the right the Louisiana Territory? e conflicted?	
Duration	45 minutos	E0 minutos	Option 1	Option 2	
Duration	45 minutes	50 minutes	45 minutes	50 minutes	
Performance Task	Students will do a CLOSE read on the Louisiana Purchase, gathering background knowledge with a focus on the supporting questions above.	Students will use information from census.gov and stanford.edu to analyze population interactive maps showcasing census 2010 data.	Students will use the RAFT method to write a multiple paragraph response to the compelling question. Students will adopt the role of an advice columnist responding to Thomas Jefferson.	Students will participate in Philosophical Chairs. They will dialogue responses to the supporting questions above. Students will write an evidence- based question answering the compelling question.	


Why did Jefferson want to buy land in the West? Do you think Thomas Jefferson made the right decision in purchasing the Louisiana Territory? Why was he conflicted?			
	Day 1	45 minutes	
Learning Objective	Students will be able to conduct a CLOSE Reading on the Louisiana Purchase and summarize the primary content of the article.		
Introduction	 Project the question, "How did the United States double in size in 1803?" Project or distribute a map of the United States in 1803, with the boundaries of the Louisiana Purchase highlighted. Students will "Stand up, Hand up, and Pair up" with a partner to share what they wrote. A whole class debrief is recommended. Procedures for "Stand up, Hand up, and Pair up" are as follows: Have all students stand up and put one hand in the air. Have students walk around the classroom. Call out "Pair" and have students pair up with the student he or she is standing closest to. Students that have found partners will put their hands down. Any other students who have not found partners will keep their hands raised until they find a partner 		10 minutes
Evaluation of Sources	Students will conduct a CLOSE read of "Westward Expansion: The Louisiana Purchase" (Document A) by UShistory.org. The article can be retrieved at either site below. A copy is on the following page. https://newsela.com/read/lib-ushistory-louisiana-purchase/id/26820/ http://www.ushistory.org/us/20c.asp. Students will the article to write a one-paragraph response to the		25 minutes
Closing	supporting question Put students in pairs. Each member of the pawrote in their summary. Students should use the supporting question		10 minutes

🗋 newsela

Westward Expansion: The Louisiana Purchase

By USHistory.org, adapted by Newsela staff on 02.21.17 Word Count 806

Level 940L




TOP: The third signing of the Louisiana Treaty, which occurred in New Orleans, is depicted. MIDDLE: Official White House portrait of Thomas Jefferson. BOTTOM: Map showing the extent of the Louisiana Purchase. Photos from: Wikimedia Commons.

This article is available at 5 reading levels at https://newsela.com.

🔝 newsela

Thomas Jefferson believed that the ideal government was an agrarian democracy. A democracy is a system of government in which the citizens exercise power by electing their representatives. An agrarian democracy is one whose economy is based on the production of crops.

Jefferson was president of the United States from 1801 to 1809. During his presidency, he felt that American's agrarian society was at risk. The United States had just become its own country. The growth of city-based industry, and the transition from farming to factory work, threatened to take away the financial independence that Americans enjoyed as farmers.



2

Jefferson worked to help farmers

Jefferson's vision was not anti-modern. He had too brilliant a scientific mind to fear technological change. He supported global commerce, which would benefit farmers, and he wanted to see new technology incorporated into ordinary farms to make them more productive.

Yet Jefferson had identified a difficult problem. America's new government promised its citizens equality by law. How could this be maintained when economic and social changes might increase inequality? Across the Atlantic Ocean, England's industry was just beginning to grow, and its workers experienced awful conditions in these early factories. Jefferson saw this as a terrifying example of what could happen at home.

For Jefferson, western expansion was an alternative to industrialization. As long as hardworking farmers could acquire land at reasonable prices, America could advance as a republic of equal and independent citizens.

French leader threatened to block access to port

This vision was threatened, however, when France regained control of Louisiana. French leader Napoleon Bonaparte had risen to power in the French Revolution. He threatened to block America's use of New Orleans as a port for trade. New

This article is available at 5 reading levels at https://newsela.com.

🗋 newsela

Orleans, a city in Louisiana, sits on the Mississippi River. Blocking America's access to New Orleans was a grave threat to American business. New American settlements west of the Appalachian Mountains depended upon the river to transport goods for sale. Sending these products by land was much too expensive.

President Jefferson considered changing his foreign policy to join the British in their fight against Napoleon. Before deciding, he sent a U.S. official to France to bargain for continued trade access along the Mississippi. James Monroe, the top American negotiating in Paris, wanted to purchase New Orleans and West Florida for \$2 million to \$10 million.

Land purchased for \$15 million

Surprisingly, Napoleon offered much more. His military was overextended and he needed money to continue his war against Britain. Napoleon also knew that he could not force Americans out of the land France possessed in North America. So Napoleon offered all of Louisiana to the U.S. for \$15 million. The huge territory stretched from the Mississippi River to the Rocky



Mountains. It more than doubled the size of the United States.

Napoleon's asking price worked out to be about four cents an acre.

The decision to make this purchase was not easy for Jefferson. He felt strongly that the central government should stay small and simple, and spend little. As president he reduced the size of the federal government by ending taxes on individuals' property and the goods they purchased. He also reduced the size of the army and navy. His desire to limit the federal government flowed from his strict interpretation of the Constitution. Spending an enormous amount on land was in direct opposition to Jefferson's long-held principles.

Some were not happy about deal

Nevertheless, the deal was struck in April 1803. Not everyone was happy about it. Some complained that Jefferson had clearly not followed his own strict interpretation of the U.S. Constitution. They argued that the Constitution didn't allow the federal government to purchase new land.

🗋 newsela

In the end, Jefferson decided that the Constitution did allow him to make the purchase. He said that it fell under his powers to make treaties, agreements with other governments. Most of the Senate agreed. The Louisiana Purchase easily passed, with 26 votes in favor of the purchase and 6 against it.

The large growth of the country's size also contradicted Jefferson's wish to quickly reduce the national debt. Although \$15 million was a small sum for such a large amount of land, it was still an enormous price tag back then.

New territory leads to 13 new states

The Louisiana Purchase demonstrates Jefferson's ability to make sensible political decisions. Although the purchase was contrary to his principles, it guaranteed western growth, which was more important to Jefferson's overall vision for the new country. He took bold action and the gains were big. The new territory would in time add 13 new states to the country.

In 1812, Louisiana became the first state to join the country from land bought in the purchase. Louisiana was allowed to enter the United States with its French legal ways largely in place.

Document B

SOURCE ANNOTATION/CLOSE READ DIRECTIONS

<u>STEP 1:</u> Skim or survey the source.

• Write a prediction next to the title. What will the source be about?

<u>STEP 2:</u> Number the paragraphs in the left side/margin.

<u>STEP 3</u>: First Read: Read the source independently or with your teacher to get the gist of the text.

Annotate and mark in the right side/margin by using:

! for surprising, interesting, or thought provoking sentences

? for confusing parts or questions you might have

<u>STEP 4:</u> Second Read: Reread the source.

- <u>Underline</u> the main idea (thesis) of the source. It is usually found in the first paragraph.
- <u>Underline</u> the topic sentence of each paragraph (main idea of
 - each

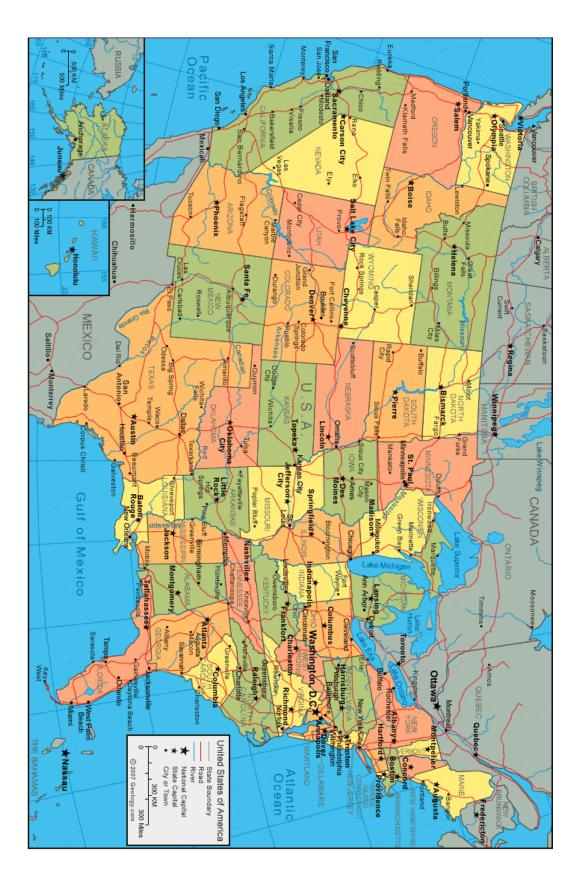
paragraph).

- Circle unfamiliar or new words. Use context clues to write the definition in the right margin.
- Use context clues to figure out the meaning of underlined words. Write the definition in the right margin.

<u>STEP 5</u>: At the end of the source, write the author's purpose or reason for writing the source. Was it to entertain, inform, or persuade (argumentation)?

<u>STEP 6:</u> Complete the writing response at the end of the source, using evidence from the text to support your answer.

What is population density? How is population density mapped?			
	Day 2	50 minutes	
Learning Objective	Students will be able to read and analyze population data displayed in multiple maps.		
Introduction	Students should take out the summary of "Westward Expansion: The Louisiana Purchase" they wrote the previous day. Display the definition of <i>population density</i> so that the whole class can see. You can project it or write it on the board.		
Evaluation of Sources	Project the 2010 census map of the United States I the map key and show them how to read the map. https://www2.census.gov/geo/pdfs/maps- data/maps/thematic/us_popdensity_2010map.pdf In small groups, have students use the map (Docur questions designed to help them gain familiarity w displays. Questions posed could include: How does nearby? To others in the state? Where do you find areas of the United States? The least? It can aid students to provide a political map of the population density map to help them identify fami Pass out computers or physical copies of the popul and direct students to the following website: http://web.stanford.edu/group/spatialhistory/cgi- bin/site/viz.php?id=265&project_id= Additional resources for this activity can be found a https://www.census.gov/history/pdf/General_I of_Population.pdf Have students use the interactive map "Population from 1790-2000" to complete the questions provid As a scaffold for struggling learners, consider jigsav student groups focus on gathering information for share with the class.	Image: Anisotropy of the second states alongside the second states along students 35 minutes Item at: Discussion of the Movements 35 minutes	
Closing	As a whole class, review the questions and have students share their answers. Students should use the data gathered to justify their answers.		



Document D

Name(s)_____

- 1. Where did the majority of Americans live in 1790 when the first Census was taken?
- 2. What region(s) of the United States had the highest population density in 1790?
- 3. What region(s) of the United States had the lowest population density in 1790?
- 4. What does this tell you about the United States at the time?
- 5. What do you notice about the population in 1800?
- 6. The Louisiana Purchase occurred in 1803. Using the slider compare the map in 1800 and 1820. What do you notice about the population? Which areas of the United States have the highest population density? Which areas have the lowest population density?
- 7. What does this tell you about the United States in 1820?
- 8. Look at 1840's population density information. What do you notice about the population? What is happening in the West?
- 9. When we look at the map and continue to move the slider, we see this continuing trend of the population growing in cities and also spreading to the West. Do you think this westward expansion would have happened or happened as fast without the Louisiana Purchase?

Do you think Thomas Jefferson made the right decision in purchasing the Louisiana Territory? Why was he conflicted?			
	Day 3 45 minutes		
Learning Objective	Students will write an evidence-based response to Thomas Jefferson on the Louisiana Purchase.	the topic of	
Introduction	Introduce students to an advice column. (Document E) https://www.uexpress.com/dearabby/2018/9/14/grandparent-feels-that-family-has-been Introduce students to RAFT. R = Role, A = Audience, F = Format, T = Topic (Document F) and analyze the sample column through this lens to familiarize students with the RAFT structure.	15 minutes	
Evaluation of Sources	Explain that today's RAFT will be comprised of: Role – An advice columnist Audience – Thomas Jefferson and newspaper readers Format – Letter response from an advice columnist Topic –Should Jefferson make the Louisiana Purchase Students will write a multiple paragraph response to Thomas Jefferson's letter. (Document G) Their response should include evidence that either supports or opposes the Louisiana Purchase and acknowledge the counterargument.	25 minutes	
Closing	Students can share their claims and reasoning with a partner, small group, or whole class. One way to make sharing efficient is to ask students to only share the piece of evidence they used that they believe is the strongest.	5 minutes	

Grandparent Feels That Family Has Been Slowly Drifting Apart

Sep 14, 2018 - Letter 1 of 2



by Abigail Van Buren

DEAR ABBY: Two years ago, my son and his family moved a couple of hours away. He's my only child. I know he's busy with his wife, two children and his job, but I would like to hear from him more than every two weeks -- or longer -- just to know what is going on in their lives. He told me I could call him, but I feel like I'm imposing. I'd like to be more involved in their lives. I would also like to be closer to my daughter-in-law. We have had a couple of good phone conversations recently, but I sense that she wants her own space.

I'm not an overbearing person, and I'm working on expectations vs. reality, being overly emotional when my expectations are not met and fear of sharing these emotions because I'm afraid my son and his wife won't like what I have to say. I feel they have been pushing me away.

What can I do, other than wait for them to call and work on how not to get upset when they don't include me? They have let the grandchildren stay with me a

Document E

couple of weeks at different times over the summer. I'm trying to do things with friends, but I really prefer being around my son and family because I feel happier (or used to). It has been heartbreaking. -- WORKING ON IT

DEAR WORKING ON IT: Your son has told you it's all right to call him, so you should. Because of the blessing of modern technology, there are other options as well -- texting, video chat, etc. If you are unfamiliar with them, make it a point to learn. Be grateful your son and his family are independent, and try harder to fill more of your time with hobbies and interests of your own. If you do, you will be a more interesting person to be around. Your son and his wife should not be the focus of your life the way he was when he was a child and you were responsible for him. It isn't healthy for you or your relationship with them.

Document F

Research Basis

The more often students write, the more proficient they become as writers. RAFT is a writing strategy that helps students understand their role as a writer and how to effectively communicate their ideas and mission clearly so that the reader can easily understand everything written. Additionally, RAFT helps students focus on the audience they will address, the varied formats for writing, and the topic they'll be writing about. By using this strategy, teachers encourage students to write creatively, to consider a topic from multiple perspectives, and to gain the ability to write for different audiences. In the book, *Strategic Writing*, Deborah Dean explains that writing for differing purposes and audiences may require using different genres, different information, and different strategies. Developing a sense of audience and purpose in writing, in all communication, is an important part of growth as a writer.

RAFT assignments encourage students to uncover their own voices and formats for presenting their ideas about content information they are studying. Students learn to respond to writing prompts that require them to think about various perspectives:

- Role of the Writer: Who are you as the writer? A movie star? The President? A plant?
- Audience: To whom are you writing? A senator? Yourself? A company?
- Format: In what format are you writing? A diary entry? A newspaper? A love letter?
- Topic: What are you writing about?

Santa, C., Havens, L., & Valdes, B. (2004). *Project CRISS: Creating Independence through Student-owned Strategies*. Dubuque, IA: Kendall Hunt.

Dean, Deborah. 2006. Strategic Writing: The Writing Process and Beyond in the Secondary English Classroom. Urbana, IL: NCTE.

Strategy in Practice

- Explain to your students the various perspectives writers must consider when completing any writing assignment. Examples of different roles, audiences, formats, and topics can be found in a list of Picture Book RAFTs by Doug Fisher and Nancy Frey.
- Decide on an area of study currently taking place in your classroom for which you could collaborate with the students and write a class RAFT. Discuss with your students the basic premise of the content for which you'd like to write, but allow students to help you pick the role, audience, format, and topic to write about.
 - For instance, if students are reading *To Kill a Mockingbird*, you may have students respond to the issues in the story as various characters to different audiences in multiple formats.
- Have a class think-aloud to come up with ideas for the piece of writing that you will create as a group. Model on a whiteboard, overhead projector, or chart paper how you would write in response to the prompt. Allow student input and creativity as you craft your piece of writing.
- Give students another writing prompt (for which you have already chosen the role, audience, format, and topic) and have students react to the prompt either individually or in small groups. It works best if all students follow the same process so the students can learn from the varied responses of their classmates.
- Choose a few students to read their RAFT aloud. Have a class discussion about how each student created their own version of the RAFT while using the same role, audience, format, and topic.
- As students become comfortable in reacting to RAFT prompts, give students a list of options for each component and let them choose their role, audience, format, and topic.
- Eventually, students may choose a role, audience, format, and topic entirely on their own. Varied prompts allow students to compare and contrast multiple perspectives, deepening their understanding of the content when shared.

 \equiv^{\uparrow} back to top

Document G

Dear Abby Adams,

I have a really big dilemma. I have an incredible opportunity but am torn at what I am supposed to do. I love farming and I see it as the future for America. I believe that all Americans can prosper if they have land to farm. Through this agrarian lifestyle we will realize the true potential of our young republic. One issue that I see that impedes this dream is a lack of land. Our nation is growing and we need more land for our people to spread across. Recently I have come across a great opportunity. I have the ability to purchase a very large tract of land for a paltry sum. I can purchase millions of acres at \$0.04 an acre. This would more than double the area of our great nation! Here is the problem- since the founding of this nation, I have always advocated for a very limited government. I believe that our central government should be limited in order to keep it in check and avoid any problems we had when we were under the yoke of King George. I am not even sure that I could purchase this land legally under the Constitution. I do not want to miss this great opportunity, however, I do not want to be a hypocrite.

Please help,

Torn Tom

Do you thir	k Thomas Jefferson made the right decisior Why was he conflict		Ferritory?
	Day 3 (Alternative)	45 minutes	
Learning Objective	Students will engage in a structured, evidence-based discussion on the co question.		
Introduction	Have students review article from Day 1. Pr minutes to reacquaint themselves with the Show students one of the following two vio https://www.history.com/topics/louisia purchase/videos/thomas-jefferson-expa power?m=528e394da93ae&s=undefined https://www.history.com/topics/louisia purchase/videos/louisiana- purchase?m=528e394da93ae&s=undefined	article. deos: <u>na-</u> <u>nds-presidential-</u> l&f=1&free=false <u>na-</u>	10 minutes
Evaluation of Sources Closing	Tell students that they will be participating (Document H) A helpful explanation of this strategy can b <u>https://www.youtube.com/watch?v=19elv</u> Pose the following questions to students, " thing when he purchased Louisiana from th Louisiana Purchase constitutional?"	e found here: <u>vVxjfeA</u> Did Jefferson do the right	
	Direct students to choose an initial respons yes, no, or undecided. Student write three the reason they've chosen this initial positi Students move into one of three groups, de position. The three groups have a brief disc personal reasons for having chosen this ini- what the strongest arguments are to make	to five sentences outlining on. epending on their initial cussion, sharing their tial position and deciding	30 minutes
	Students engage in Philosophical Chairs. As should stop every few minutes to allow stu persuaded to change their position to mov Students write an evidence-based paragrag the Louisiana Purchase was the correct act take.	s facilitator, the teacher dents who have been e. oh explaining whether or not	10 minutes

Philosophical Chairs Rules of Engagement

- Be sure you understand the central question or topic before the discussion begins.
- Prepare for the discussion with the text(s) provided. Find evidence and keep track of your reasoning.
- Decide which section you will sit in. (The U formation will represent to opposing sides – the straight lines of the U – with the bottom of the U represented a less decided place.)
- Listen carefully when others speak and seek to understand their arguments even if you don't agree.
- Wait for the mediator to recognize you before you speak; only one person speaks at a time.
- You must first summarize briefly the previous speaker's argument before you make your response.
- If you have spoken for your side, you must wait until three other people on your side speak before you speak again.
- Be sure that when you speak, you address the ideas, not the person stating them. Use evidence from the text(s) to support your points.
- Keep an open mind and move to the other side or the undecided section if you feel that someone made a good argument or your opinion is swayed.
- Support the mediator by maintaining order and helping the discussion to progress.